



2017 Patterns of Life Series

BOM #11: Crown of Thorns (12" Finished Block)





Fabrics:

Dark fabric: (Purple)

Template A (4); Template B (8)

Medium Fabric: (Teal)

Template B (12)

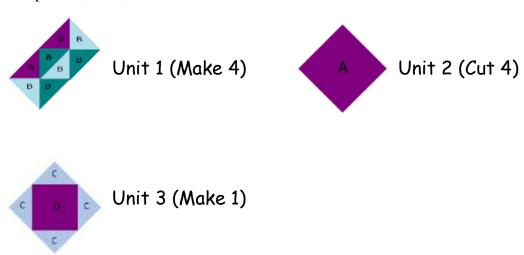
Light Fabric: (Lt. Blue)

Template B (12); Template C (4)

(Helpful Hint: Use color pencils to color in each template & drawing in these directions to assist in sewing blocks together in your choice of color for fabrics.

Templates Used:

Template A, B, C, D



Block Construction:

1. **Unit 1**:

a. Sew a Light Template B to Medium Template B.



b. Then sew a Medium Template B to the bottom of that section as shown (note direction of templates:



c. Now, sew a Dark Template B to a Light Template B.



d. Next, sew that Dk/Lt (B) section to the Med/Lt/Med (B) section from Steps a & b to create the following:



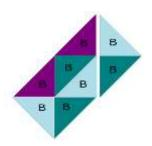
e. Next, sew a (Dark) Template B to the top of that section as shown:



f. Then, sew a Light Template B to a Medium Template B:



g. Then sew that Lt/Med Template B to the section you created in Step "e" as follows (Note the direction of the B templates as you sew them):

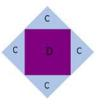


- h. Create four these Unit #1's.
- 2. Unit 2 is simply four of the Dark Template A's.



3. Unit 3:

a. Sew a Light C Template to each of the 4 sides of the Dark Template D as shown:

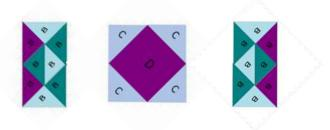


4. Row 1 and Row 3:

a. Sew a Dark Template A to each side of a Unit 1 (as shown) to make a Row 1 and a Row 2:




5. Row 2: Sew a Unit 1 to each side of a Unit 3 (as shown below):



6. Sew the 3 rows together.

Press your Crown of Thorns block.
You are done with Block #11!



The next block in the series for 2017 Patterns of Life Blocks can be found at:

www.QuiltingWithLori.com

This pattern may not be copied or reproduced in any way without permission from the author.

2017 Designs by Lori Dickman© LD/POLCOT