



Sampler Quilt Beginner Quilt Class 2023 ©2023 Designs by Lori Dickman

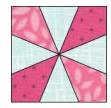
Quilt Size: 53" x 41"


Block Size: 9" (finished); Cornerstones: 3" (finished); Sashing: 3" x 12" (finished)



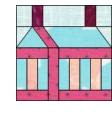
Blocks, Cornerstones & Sashing:

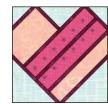















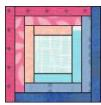




















Fabric Requirements:

Background (Light blue): $1 - \frac{1}{4}$ yards Bright blue: 1/8 yard Medium pink (B): $\frac{1}{2}$ yard Backing: 2 yards

Medium blue (A): 1/8 yard Light pink: 3/8 yard Dark pink: 1/8 yard Binding: ½ yard Medium blue (B): 7/8 yard Medium pink (A): 7/8 yard

Batting: Approx. 60" x 45"

Schedule: Beginner Quilt Sampler YouTube classes will post on <u>youtube.com/@quiltingwithlori</u> as_follows:

Part One: Rail Fence Variation (August 12, 2023)

Part Two: Square in a Square Variation (August 26, 2023)

Part Three: Double Monkey Wrench (September 9, 2023)

Part Four: Flying Geese Block (September 23, 2023)

Part Five: Log Cabin Block (October 14, 2023)

Part Six: Kaleidoscope Block (October 28, 2023)

Part Seven: School House Block (November 11, 2023)

Part Eight: Ohio Star Block (November 25, 2023)

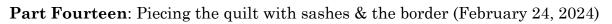
Part Nine: Sunshine Block (December 9, 2023)

Part Ten: Butterfly (Fusible Applique technique) (December 30, 2023)

Part Eleven: Hawaiian Applique (Needle-turn) (January 13, 2024)

Part Twelve: Stained Glass Heart Block (January 27, 2024)

Part Thirteen: Cornerstones & Sashing (February 3, 2024)



You can participate and create as many of the blocks as you like. Maybe you'd like to just use a few of the block designs to create your quilt! Have fun! This is YOUR Quilt! Learn to quilt with a friend or family member! Invite someone to join you, and... Let's get started!

This pattern may not be copied or reproduced in any way without permission from the author. @ 2023 Designs by Lori Dickman LD/BQSC 042

